Open Library of Humanities



Open Library of Humanities

ARTICLE

How to Cite: Lawson, S, Gray, J and Mauri, M 2016 Opening the Black Box of Scholarly Communication Funding: A Public Data Infrastructure for Financial Flows in Academic Publishing. *Open Library of Humanities*, 2(1): e10, pp. 1–35, DOI: http://dx.doi.org/10.16995/olh.72

Published: 11 April 2016

Peer Review:

This article has been peer reviewed through the double-blind process of *Open Library of Humanities*, which is a journal published by the Open Library of Humanities.

Copyright:

© 2016 The Author(s). This is an open-access article distributed under the terms of the Creative Commons Public Domain Dedication 1.0 Universal License (CCO 1.0), which permits unrestricted use, distribution, and reproduction in any medium. See https://creativecommons.org/publicdomain/ zero/1.0/.

Open Access:

Open Library of Humanities is a peer-reviewed open access journal.

Digital Preservation:

The Open Library of Humanities and all its journals are digitally preserved in the CLOCKSS scholarly archive service.

Stuart Lawson et al, 'Opening the Black Box of Scholarly Communication Funding: A Public Data Infrastructure for Financial Flows in Academic Publishing' (2016) 2(1): e10 *Open Library of Humanities*, DOI: http://dx.doi.org/10.16995/olh.72

ARTICLE

Opening the Black Box of Scholarly Communication Funding: A Public Data Infrastructure for Financial Flows in Academic Publishing

Stuart Lawson¹, Jonathan Gray² and Michele Mauri³

¹ Birkbeck, University of London, GB stuart.a.lawson@gmail.com

² University of Amsterdam, NL

³ Politecnico di Milano, IT

Corresponding author: Stuart Lawson

'Public access to publicly funded research' has been one of the rallying calls of the global open access movement. Governments and public institutions around the world have mandated that publications supported by public funding sources should be publicly accessible. Publishers are experimenting with new models to widen access. Yet financial flows underpinning scholarly publishing remain complex and opaque. In this article we present work to trace and reassemble a picture of financial flows around the publication of journals in the UK in the midst of a national shift towards open access. We contend that the current lack of financial transparency around scholarly communication is an obstacle to evidence-based policy-making – leaving researchers, decision-makers and institutions in the dark about the systemic implications of new financial flows is vital as a means for researchers, institutions and others to understand and shape changes to the sociotechnical systems that underpin scholarly communication.

Publisher's Note

This article was originally published with an incorrect DOI for the reference: Gillies, 2014. The correct DOI was inserted under 24 hours after publication; the publisher apologizes for this error.

Introduction

Scholars and researchers communicate using many different channels, and the term *scholarly communication* can be used to refer to both 'formal' written outputs (books, journal articles, conference papers, etc.) as well as the 'informal' channels – currently seeing significant shifts (Morris et al., 2013: 394)¹ – through which research is mediated and circulated in society, from commercial platforms to informal sharing practices (Borgman, 2007: 48). In this article, we are using the term 'scholarly communication' to refer to the formal process of publishing the results of research. Responsibility for turning these research outputs into usable elements of the scholarly record has long been shared between various actors, with researchers providing the intellectual work and the validation system of peer review, publishers working on production, and librarians assuming responsibility for collecting, preserving, and facilitating access to works. This article will focus on journal articles rather than other research outputs because that is the area in which the fastest progress is being made and the area for the most relevant data is currently available.

The transition from printed materials to digital networked publishing has led to great changes in the scholarly communication process, not least of which is the ability to provide access to online copies of a work at near-zero marginal cost (Suber, 2012: 44). Combined with the global reach of the internet, the potential to communicate scholarship to a significantly broader audience than was possible under a print-dominated system has led to a flourishing of new ideas, tools, and organisations trying to make full use of the opportunities now available. However, we are currently operating in a mixed environment of print and digital, open and closed. All indications suggest that the trends from print to digital and from closed to open will continue, although the rate at which this is happening and the final outcome are difficult, if not impossible, to predict.

Open access is when research outputs are made available online free of cost to access and free of most restrictions on copying and reuse (Suber, 2012). In principle this enables anyone with the ability to access the internet to read and use these

¹ These are topics that we are studying further in other forthcoming papers.

outputs. Even allowing for the inequalities inherent in citizens' ability to access online information due to social, economic, and language barriers, open access is clearly a great expansion of the potential readership for any given piece of academic work. The two main ways of providing open access to journal articles are through archiving work in repositories or by making work openly accessible at the point of publication through open access journals (known as 'gold' open access). Institutional and subject repositories (enabling 'green' open access) are also important parts of the research publishing system and several million articles are now available this way (Archambault et al., 2013). However, the economics of open access archiving are quite different, so this article will focus only on gold open access publishing – and in particular the subset which is funded by article processing charges or 'APCs'.

Recent controversies around open access and scholarly communication have been underpinned by debates about money. Who should pay for what? Who should get paid for what? If research is made freely available on the web, how do publishers get paid? To what extent do publishers need to get paid (and what value do they add)? Is it fair that multinational corporate publishers have profit margins to rival oil companies or technology giants, based on the free labour of academics – access to whose work has to be purchased back by the institutions who supported them in producing it? If research is paid for by the public, shouldn't the public have access? If subscriptions won't pay for publishing, what will? Are new article processing charges for academics a new source of institutional inequality – or even a threat to academic freedom?

In this article we argue for the importance of public systems for taking measure of the financial flows that underpin scholarly communication. We present some suggestions for making these flows visible. Taking the financing of journal articles from UK higher educational institutions as our point of departure, we argue that there is currently a dearth of public information that would be needed to enable evidencebased deliberation about the different ways of organising and paying for systems of scholarly communication. Based on our study of journal publication in the UK, we propose a provisional visual model as a starting point for analysing financial transparency around scholarly communication. We conclude that such a model could be useful not only for obtaining a better understanding of national systems, but also for facilitating trans-national comparisons and informing advocacy and policy work around scholarly communication systems which frequently transgress national borders.

Before proceeding to our analysis of financial flows around journal publication in the UK we will briefly pause to survey the broader context of this project. We are currently in the midst of numerous controversies and changes regarding the way that research circulates in society. Major research institutions say they can no longer afford the costs to provide their researchers with the material they need – giving rise to what has been described as the 'serials crisis' (McGuigan, 2004; Panitch & Michalak, 2005; Young, 2009). Academics are boycotting publishers over what they consider to be excessive profiteering in the industry (Arnold & Cohn, 2012; Gowers, 2012; Marshall et al., 2015: 200-222; Neylon, 2012; The Economist, 2012). New digital technologies are changing the ways in which research can be circulated in society – from new open access publication models, to institutional repositories for researchers to self-archive their research, to new informal sharing practices (Eve, 2014; Gardner & Gardner, 2015; Suber, 2012). In response to these and other developments, publishers, governments, funders, researchers and civil society groups are advocating and experimenting with new models for publishing research and for financing the costs of scholarly communication. Subscription-based publishing models are being complemented with other models in which researchers, institutions and funding councils pay for the costs of publication in different ways – such as by paying APCs.

What effect are these changes having on the way in which scholarly publishing is financed? Subscription journal publishing is a large global industry with the English-language Science, Technical, and Medical (STM) journals market estimated to be worth at least US\$ 10bn a year (Ware & Mabe, 2015). The costs associated with running open access journals are broadly similar to subscription journals (Wexler, 2015), although additional costs exist for those subscription journals that still produce print editions. However, the direct sources of *revenue* for publishers could be viewed as either very different – particularly under the APC model with individual researchers becoming involved in the payment process; or very similar – the funding for both subscription and open access articles (including APCs) usually originates with research institutions and their funders. The route by which this money makes its way into the hands of publishers does superficially look very different and this fact is causing a great deal of consternation among various stakeholders. The complex financial landscape we are currently faced with in scholarly communication will be outlined in detail below.

In this article we argue that it is currently difficult to analyse and evaluate the effects of new models for funding academic research due to the complex and opaque network of financial flows between public bodies, higher educational institutions, research councils, researchers and publishers. We propose a framework for mapping financial flows around scholarly communication, illustrated with reference to the financing of journal publications in the UK in the midst of a transition to 'gold' open access (i.e. the model whereby research outputs are made openly available at the point of publication). We contend that the current lack of financial transparency around scholarly communication is an obstacle to evidence-based policy – leaving researchers, decision-makers and institutions in the dark about the systemic implications of new models. We conclude that obtaining a more joined up picture of financial flows is vital as a means for researchers, institutions and others to understand and reshape the system intended to enable research to thrive.

Toward a Systemic Picture of Financial Flows in Scholarly Communication

Our enquiry into the finances of scholarly communication began with the question: What information is needed in order to obtain a bigger, more systemic picture of financial flows in scholarly communication? In particular we were interested in looking beyond the institutional level to understand how money flows from public institutions and funding sources to publishers. To what extent can one start to piece together such a picture using existing publicly available sources? And where are the gaps?

We propose that a systemic picture of financial flows around scholarly communication is essential for evidence-based discussion about not only about current arrangements (e.g. the overall effects of the APC model in the UK) – but also about how things might be organised differently. This necessitates going beyond an institutional lens, and looking collectively at how much money is going into the system, where this money comes from, and how these financial flows might be adjusted to support different kinds of publishing models. It is our hope that such a systemic view might help to cut through an atmosphere of inevitability surrounding the current model (a world in which 'there are no alternatives', as Margaret Thatcher put it) – and open up the imagination of researchers, policymakers, librarians, open access advocates and others to new structural arrangements that could be supported through the collective investment of institutional funds.

The predominantly market-based organisation of academic publishing in the UK and many countries means that institutions look at costs and prices on a case by case basis, rather than establishing a bigger picture which could facilitate more effective collective coordination and decision-making. While some national bodies may possess a more comprehensive overview, this is not always complete and not always shared with researchers and institutions. In the medium term this situation could be addressed through a public data infrastructure that would enable the assembly and organisation of information about the finances around academic publishing. In another article one of us has used the term 'participatory data infrastructures' to describe sociotechnical systems for the production and circulation of information which are designed to be more attuned and responsive to the needs and concerns of their publics (Gray & Davies, 2015). In this context such a public data infrastructure might provide institutions, researchers, librarians, policy-makers, presses and others with information, indicators and evidence about the finances of academic publishing to enable informed interventions to shape the future of scholarly communication systems. We recognise, of course, that financial flows are only one element amongst a complex and contingent web of actors that comprise these systems (cf. Eve, 2014). Nevertheless, the prospect of the potential reinvestment and reallocation of public funds is potentially a powerful collective mechanism for reshaping how scholarly communication systems are composed. Our work might thus be seen as an attempt to build on earlier efforts to render visible resource flows (Terry & Kiley, 2006) in the service of more ambitious efforts in this direction.

To piece together a picture of these flows, we started by looking at what information we had from different sources in the UK (**Figure 1a**), and then abstracting this to a more general model which might help to inform and structure similar investigations in other countries (**Figure 1b**).

The three main flows outlined in **Figure 1a** are various financial flows to institutions (orange), and then two flows from institutions to publishers: subscription payments (blue) and APC payments (green). The amounts shown in **Figure 1a** are for the year 2014. We also include another actor – the national negotiating body – which is an organisation, often a library consortium, found in many (but not all) countries that acts as an intermediary negotiating on behalf of the library sector when purchasing access to journals (Gillies, 2014). It is notable that the decisions of individual researchers are almost entirely absent from the model; control over the flows is largely at the institutional or funder level, undertaken on behalf of the research community. Even individual APC payments are dependent on whether funds are made available to the researcher(s).²

Some elements are still missing from this picture. Subscription agents are organisations that handle some payments between libraries and publishers, particularly for small publishers, so that libraries do not have to deal with a large number of small publishers themselves. Other bodies outside of the higher education sector, such as the National Health Service (NHS) and law firms, also pay non-trivial amounts for journal subscriptions. Higher education institutions also indirectly invest in publishers through pension schemes – RELX Group (the parent company of Elsevier) are listed in the FTSE (Financial Times Stock Exchange 100 Index) so might be included in all higher education staff pension schemes; they

² Another aspect concerning individual researchers which we have not included is that of financial flows from publishers back to researchers (e.g. the Collabra model of paying reviewers [see http:// www.collabra.org/]) because we don't think that they are significant enough to be worth including at this time. The only way to rigorously include 'individual researchers' as a category in the model would be to delve into the whole complex relationship surrounding paid and unpaid labour that academics undertake for publishers (peer review etc.), which is beyond the scope of what we are trying to achieve.

Lawson et al: Opening the Black Box of Scholarly Communication Funding

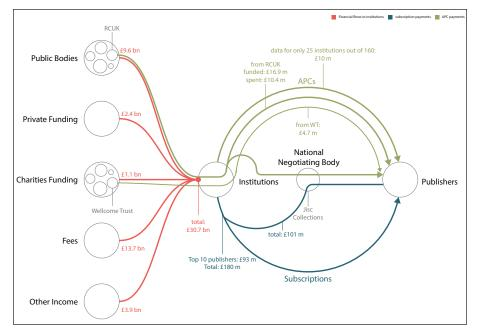


Figure 1a: Model of Financial Flows in Scholarly Publishing for the UK, 2014.

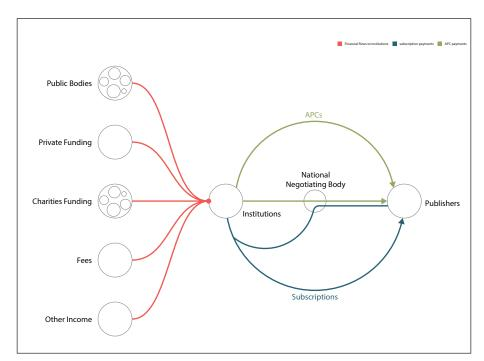


Figure 1b: Model of Financial Flows in Scholarly Publishing.

are in the top 20³ equity investments of the Universities Superannuation Scheme (USS) pension (USS, 2015). The relationship between university presses⁴ and their home institution is also not factored in; Oxford University Press and Cambridge University Press in particular generate significant revenues from publishing. The model also does not factor in value-added tax (VAT), which in the UK is charged on electronic publications (and APCs) but not print. It omits other publication charges (page, colour, and submission charges), which have been estimated to comprise around 2% of the total cost of publication in the UK (Gray, 2015),⁵ as well as membership schemes that can offset some of the costs borne by libraries with individual publishers. All of these factors are currently too nebulous or speculative to include as figures in the model because both the national total and individual institutional amounts are unknown.

While our model omits some important details, it aspires to render visible some of the main financial flows – as well to show where information is missing from public view. The following section examines the situation in the UK and is divided according to three flows outlined in the diagram: institutional income, institutional expenditure in the form of subscription payments, and institutional expenditure in the form of APC payments. As we shall see below, several crucial financial flows – notably the full extent of either subscription or APC payments – are currently not publicly available in the UK. We hypothesise that this information asymmetry may provide a strategic advantage to big publishers in determining prices and profit margins, and a strategic disadvantage to public bodies, institutions and researchers advocating for publishing models which privilege public access over profit.

³ The exact position varies each quarter but at the time of writing, the most recent two quarters have ranked them as the 25th and then 18th largest equity investment.

⁴ Scholarly societies are another important type of organisation not currently represented in the model except for the role of the larger societies *as publishers*. There may be value in paying more attention to the place of scholarly societies within the financial flows of scholarly communication so perhaps further research could take our model as a starting point for exploration.

⁵ It is possible that the APC data collection undertaken for JISC and RCUK (discussed below in the section 'Article Processing Charges [APCs]) contains a number of these fees which have been mistakenly recorded as APCs.

A Data Infrastructure for Journal Publication in the UK?

Institutional Income

The finances and practices of scholarly communication cannot be given due consideration without also understanding the broader contexts of higher education policies and the financing and organisation of higher educational institutions. In the UK, higher education is financed by a complex mix of public and private funding, which has repercussions for how we think about the flows of money in relation to scholarly communication. This section will describe the higher education funding situation at the time of writing in November 2015 with the caveat that further reforms will soon be underway, as outlined in a green paper from the Department for Business, Innovation and Skills (BIS, 2015) and the announcement in the 2015 Autumn Spending Review that Sir Paul Nurse's recommendations for reforming the research councils will go ahead (HM Treasury, 2015: 48).⁶

Public funding of UK higher education is provided via the BIS which funds both the higher education funding councils – led by the Higher Education Funding Council for England (HEFCE) – and the seven discipline-specific research councils (collectively known as Research Councils UK, or RCUK). Since the reforms begun by the Conservative-led coalition government of 2010–15 and extended by the current Conservative government – the system has been transitioning towards higher levels of private funding (McGettigan, 2013). Statistics collected annually by the Higher Education Statistics Agency (HESA) show how the proportion of higher education institution funding derived from public and private sources has been shifting as student tuition fee income has replaced teaching grants from the funding councils, a process that largely took place from 2012–15 as the government raised tuition fees for new undergraduate students from $\pm 3,225$ to $\pm 9,000$ starting from 2012 (Bolton, 2015) and withdrew the recurrent teaching grant for humanities subjects. In the academic

⁶ If measures outlined in the Green Paper come into effect – some rely on the introduction of new primary legislation – then further precarity will be introduced into our ability to collect the necessary data, with regards to both institutional income data (what if the Higher Education Statistics Agency [HESA] is abolished?) and subscription data (what if Freedom of Information law no longer applies to universities?).

year 2013/14 the total income of higher education institutions in the UK was £30.7bn of which £13.7bn (44.5%) was from tuition fees and £6.1bn (19.8%) was from funding body grants (HESA, 2015).

In **Figure 1a** tuition fees have been classed separately from either public or private funds because the precise legal status is unclear. Tuition fees for overseas students are 100% private,⁷ but it is more complex for home and EU students if they are funded by the state-backed loan scheme. It is currently estimated that around 20–25% of the state loans will not be repaid by students (Morgan, 2016), so the total figure could perhaps be reasonably split between public and private funds on the basis of these figures. Rather than use estimates in this way – the 20% figure has already been revised multiple times from previous estimates (HMTreasury, 2015: 93; McGettigan, 2015) – for the purposes of the current model we have decided to retain tuition fees as a separate income stream. Higher education is a devolved matter in the UK so Scotland, Wales, and Northern Ireland all have different arrangements, particularly when it comes to charging tuition fees (London Economics, 2015) – research funding is still centrally determined by the UK government – but the devolved nations are included in the HESA statistics used to generate the amounts given in **Figure 1a**.

HEFCE provides various streams of funding to institutions, with the largest elements being teaching grants for Science, Technology, Engineering and Mathematics (STEM) subjects – the recurrent teaching grant for humanities and social science subjects (or any disciplines not designated as 'high cost subjects') were phased out beginning in 2012 (HEFCE, 2012) – and research grants in the form of quality-related (QR) research funding, which is allocated according to institutions' performance in the Research Excellence Framework (REF). QR funding totalled £1.6bn in 2015/16 (HEFCE, 2015). An additional £2.67bn⁸ also originated from BIS in the form of Research Council grants (RCUK, 2015).

⁷ 'Private' from the perspective of the UK system – some of these tuition fees are paid by other national governments.

⁸ This is the *national* figure and a small proportion of the money was paid by RCUK to non-HE bodies.

Institutions also receive income from a variety of other sources, such as events, intellectual property exploitation, fundraising etc. Two significant sources of research funding for UK higher education institutions are medical charities and the European Union. Among medical charities the Wellcome Trust plays a large role; it spent £674m in research grants and other charitable activities in 2014 (Wellcome Trust, 2015), with a majority of this going to UK-based researcher projects (personal communication – Wellcome Trust, 2015). The EU funds a programme of research activities via the multi-year Framework Programmes organised by the European Commission; we are currently in Framework Programme 8, known as Horizon 2020, covering expenditure for the years 2014–2020.

An interesting question is whether it is possible to trace the university funding from different income streams through to what is paid out to publishers. According to the *Further and Higher Education Act* (DOE, 1992) and HEFCE's *Memorandum of assurance and accountability between HEFCE and institutions* (2014), institutions must use grants received from the UK's funding bodies for the prescribed purposes (i.e. teaching and research) but the main teaching grant and QR research grant go into an institution's general funds so cannot be precisely traced from income to expenditure. In other words, money used by an institution to pay for journal subscriptions may originate from a combination of multiple sources e.g., tuition fees, HEFCE grants, endowments etc. This means that while it is possible to calculate the proportion of institutional income from public funds, it is also not possible to state the proportion of money expended on journal subscriptions to come from public funds.

The situation is somewhat different for APCs. In 2011 David Willetts, the Minister for Science and Universities at the time, commissioned a working group led by Janet Finch to look into the possibility of transitioning towards open access. The resulting report — commonly known as the Finch Report (Finch Group, 2012) — made various policy recommendations designed to encourage greater uptake of APC-funded gold open access. RCUK acted on these recommendations by introducing an open access policy requiring all research that they fund to be made open access (RCUK, 2013). Full compliance was not expected immediately; RCUK has provided block grants to institutions in order to pay for APCs covering five years from 2013/14, with the expectation that by Year Five of the policy (2017/18) 75% of RCUK-funded articles must be made available through immediate gold open access (RCUK, 2013a). The funds provided to institutions to support this policy started with £16.9m in the academic year 2013/14 (RCUK, 2014) and rise slightly for each year of the policy. Institutions must report back to RCUK with data on APC expenditure in order to monitor compliance (see *Article Processing Charges* [*APCs*] section below) so there is a strong accountability mechanism in place to trace the flow of this money.

Thanks to figures available from HESA – which unfortunately are not openly available and require payment in order to access – institutional budgets and their income sources can be scrutinised in full, making this the most transparent element of the system as visually represented in **Figure 1a**. It is worth noting that there are considerable structural differences between national higher education systems in terms of the balance of public and private financing; in some nations the higher education sector is largely comprised of private institutions that are subject to different transparency and accountability standards. Movement of money *within* UK institutions is more opaque because while they all publish annual financial reports, for the most part we only know about the income and expenditure streams rather than the internal distribution of funds. This will be evident from the following examination of two expenditure flows from institutions – subscriptions and APCs.

Subscriptions

Around 35,000 peer-reviewed academic journals are currently being published worldwide (Ware & Mabe, 2015: 27), of which over 11,000 are open access (DOAJ, 2016). The market is estimated to be worth around US\$10bn (Ware & Mabe, 2015) with academic and research libraries being publishers' biggest customers. Many consider it to be a dysfunctional market (Cockerill, 2006; Shieber, 2009), which is of particular concern when much of this money is from public funds. Journal subscriptions are usually paid for out of institutional library budgets; other sources such as personal subscriptions and pay-per-view make up a very small proportion of publisher revenues. Library expenditure comprises approximately 2.5% of UK university budgets.⁹ As with their parent organisations the largest item of expenditure for libraries is staff, followed by resources expenditure, of which electronic journal subscriptions make up the largest element (Research Information Network, 2010).

It has historically been difficult to know the precise amounts that are paid by institutions for journal subscriptions. If we consider that full transparency of the flows of money within the system would require knowing how much each institution pays to each publisher for each journal, there are multiple factors which have made it difficult to gain this knowledge. The first is that libraries have not historically published accounts of their financial expenditure at such a fine-grained level of detail; even if it is possible to know a library's total serials budget for a given year (such as through the annual collection of library statistics by the Society of College, National and University Libraries [SCONUL] in the UK), this figure is not broken down into individual line items to specific publishers. The second factor is the bundling of journal subscriptions into packages known as 'big deals', whereby a library will purchase access¹⁰ to a collection of titles by a publisher for a single sum rather than paying individual subscription rates.

Bundling has led to obscuring the costs in two distinct ways. The first is that it means the individual list price of a journal subscription – which can usually be easily found on publisher websites – is often not the price that is actually paid for access to a title; in fact it may not be possible to disaggregate the big deal price in order to know how much was paid for a particular individual title. In the UK the majority of big deals are negotiated and administered by the library consortium Jisc Collections – part of Jisc, the technology infrastructure body for higher and further education – with 56% of institutions' serials expenditure going on Jisc Collections deals.¹¹

⁹ This figure is based on data obtained from SCONUL (Society of College, National and University Libraries), which is not open.

¹⁰ Note the use of the term 'access'. When purchasing online journal content, a customer is not necessarily buying ownership but rather the rights of access.

¹¹ This figure is based on information obtained by one author (Lawson) who previously worked at Jisc Collections.

Some big deal prices still take into account the amount an institution was paying when it first signed up, which could have been more than 15 years ago (Gowers, 2014). For example, say a publisher introduced a 'big deal' in 1999 offering electronic access to 500 journals for an increase of 10% above what an institution had paid the previous year. If in 1998 Institution X was paying £10,000 for 100 print journals, then in 1999 it would pay £11,000. If Institution Y was only paying £5,000 for 50 print journals, it would pay £5,500 in 1999. So we can see that this 'historical print spend' calculation leads to some institutions paying far more than others – in some cases even institutions of a similar size with a similar library budget – to access the same content. On the whole, wealthier institutions pay more, but this does not always hold true. It is important to note that the precise terms of what is covered by the big deal payments can vary slightly; for instance, in the example given above, Institution X might have 'post-cancellation access' (or 'perpetual access') to the online content of 100 journals in the event of cancelling its contract with the publisher, whereas Institution Y might only have perpetual access to 50 journals.

The second obscuring factor is the presence of confidentiality and non-disclosure clauses in contracts. Some publishers include such clauses in the licenses that libraries sign when they purchase access to journal content. The extent to which this practice goes on is unclear but it appears to be widespread globally. In the UK, in order to introduce an element of clarity to the situation, a number of researchers have used Freedom of Information (FOI) requests to make journal expenditure information public. Lawson and Meghreblian (2014) describe the methods used to get data for payments to ten of the largest publishers by UK higher education institutions over a period of five years (2010–14) in a data article;¹² **Table 1** shows a summary of this data.

The ten publishers in **Table 1** received £94m in subscription revenues from UK academic libraries in 2014. Since the total UK serials expenditure was around

¹² The data article describes the data collection methodology in detail and explains caveats regarding what the figures can tell us.

	2010	2011	2012	2013	2014
Elsevier	£34,177,020	£36,781,827	£39,079,332	£39,476,813	£39,812,145
Wiley	£13,460,226	£14,662,250	£15,616,311	£16,369,917	£16,875,190
Springer	£7,311,046	£7,309,094	£7,906,177	£7,940,116	£8,542,997
Taylor & Francis	£8,319,095	£9,140,572	£9,710,528	£10,084,350	£10,828,334
Sage	£4,495,313	£5,085,196	£5,608,296	£5,869,791	£5,990,818
Oxford University Press	£1,996,163	£2,163,242	£2,395,136	£2,669,757	£2,925,607
Cambridge University Press	£1,447,978	£1,462,214	£1,690,078	£1,832,177	£1,885,485
Nature Publishing Group	£2,998,040	£3,593,308	£4,066,962	£4,273,822	£4,430,900
Royal Society of Chemistry	£806,129	£867,752	£1,062,237	£1,062,948	£1,101,860
Institute of Physics Publishing	£1,091,517	£1,119,070	£1,197,958	£1,279,691	£1,373,533
Total for these 10 publishers	£76,102,528	£82,184,527	£88,333,015	£90,859,384	£93,766,870
ible 1: Subscription expenditure of	f UK higher educ	ation institutions	with ten publish	ners, 2010–14 (La	expenditure of UK higher education institutions with ten publishers, 2010–14 (Lawson, Meghreblian $\&$

Meghreblian &	
(Lawson,	
, 2010–14	
publishers	
ith ten publ	
N.	
institution:	
education	
higher	
f UK	
expenditure o	
bscription exp	5).
1: Sub	k, 2015)
Table 1	Brook

£180m in 2013/14 (according to SCONUL data),¹³ there is still £86m that remains unaccounted for. While it would be technically possible to obtain all of this information through further FOI requests the burden placed on academic libraries by doing this would be great, so a more sustainable long-term solution would be to create an online service which libraries can voluntarily contribute their data to each year.

A similar approach to finding out costs has been attempted in a few other nations such as Switzerland (Gutknecht, 2014) and New Zealand (Wilson, 2014), albeit with limited success. In many countries the majority of payments to publishers are made by higher education institutions, which are partly or fully funded by public money, so FOI requests can be used to make public a significant amount of the payments within the global scholarly communications market. The Austrian research funder Zentrale Einrichtung zur Förderung (FWF) estimates that around ϵ 65–70m is spent on journal subscriptions each year in Austria, and aims to introduce further transparency to the market (Bauer et al., 2015).

Open access advocacy has often been motivated in part by the large amounts of money which we see flowing from public funding to a handful of large corporations (see Larivière, Haustein & Mongeon [2015] for more on the oligopolic nature of the current academic journals market). When combined with the questionable level of added value created by publishers – which may be non-negligible but most of the labour is undertaken by academics themselves – these 35–40% profit margins and billion-pound yearly profits are considered extremely galling. This can be critiqued as signalling the extent to which universities are functioning as sources of profit to be extracted for maximum value rather than as sites of critical resistance to forms of domination. On the other hand, it is worth noting the argument that making expenditure data open could simply act in the service of making markets more

¹³ SCONUL have changed the terms of their data collection and as of academic year 2014/15 the serials expenditure category is no longer obligatory (SCONUL, personal communication), so an equivalent total figure will not be available for subsequent years.

'efficient' – in direct accordance with neoliberal rhetoric – rather than as a means to pursue public interest structural reforms to scholarly communication.

Article Processing Charges (APCs)

Making work openly accessible at the point of publication through open access journals can be funded in various different ways. Many journals, particularly in niche subjects in the humanities and social sciences, are run on low- or zero-budgets and volunteer academic labour. Others are funded by institutional subsidies from a university, scholarly society, or research funder. Consortial funding models are also being explored by publishers such as the Open Library of Humanities and Knowledge Unlatched. One method of funding journals that is gaining prominence is to charge a fee known as an article processing charge (APC) which is to be paid by the author's institution, funder, or sometimes out of their own pocket. According to the Directory of Open Access Journals (DOAJ) around a third of open access journals charge an APC (DOAJ, 2015). This does not necessarily mean that only one third of open access articles are published after an APC is paid because these journals include many of the more high-volume open access journals and publishers, such as the Public Library of Science (PLOS), and the majority of closed-access journals from subscription publishers are now 'hybrid' journals which include the option of paying an APC to make an article open access within an otherwise closed journal. One study suggests that APCfunded open access has now become predominant over other funding strategies for open access articles (Research Information Network, 2015: 31-32).

The amount of money being paid to publishers for APCs has been growing strongly for the past few years and this has largely been made possible by research funders making funds available specifically for this purpose. In the UK, as mentioned above, RCUK distributed block grants of varying amounts to 107 research institutions (RCUK, 2014). These funds are usually managed by either research support staff in the library or research administrators. In order to make sure that their money is being spent appropriately, institutions must report back to RCUK each year on the level of expenditure from these block grants in order to monitor compliance with the open access policy. Jisc has worked with RCUK to create a template for institutions to report their block grant APC expenditure in a standardised way and release it openly (Jisc Collections, 2015). Despite the imperfections in the data discussed below, this high level of scrutiny allows us an unprecedented amount of access to the inner workings of the APC market. **Figure 2** uses this data to visualise the financial flows from funders to publishers via institutions.

In this dataset 'Unknown' is the second largest category of expenditure. The bulk of APCs of unknown origin can be attributed to University College London (UCL). The fact that much APC funding originates from RCUK, which allocates amounts according to past research performance, and that UCL – one of the 'elite' Russell Group universities – spent significantly more on APCs in 2014 than any other institution, raises multiple questions about the structure of the APC market and its relation to institutional reputation. Might a shift towards funding research publication via APCs reinforce existing inequalities between different institutions? How will this affect the relative ability of researchers from other nations to publish work in the same venues and through the same processes as UK researchers? In 2014, UCL were the second largest actor in this figure after RCUK – what happens to the APC market if they change their strategy and cut APC funding?

We have learned from this monitoring process that the majority of APC payments arising from funder grants have been to hybrid journals (Jisc, 2014; Wellcome Trust, 2015a). This is perhaps unsurprising for two reasons. Firstly, because the majority of high prestige journals are subscription journals. And secondly, because few funders have set a cap on the maximum amount that can be spent on an individual APC – and APCs in hybrid journals are higher than those in full open access journals (Björk & Solomon, 2014; Pinfield, Salter & Bath, 2015). The available data is mostly on APCs paid by European funding agencies – details of over 10,000 APCs paid by around 50 UK higher education institutions are now openly available online (if a few sources are combined e.g. Lawson [2015b] and Lawson [2015c]) and a growing number from German (Apel et al., 2015; Sikora & Geschuhn, 2015) and Austrian (Reckling &

IOP Publishing 112.615 E IOP Publishing 112.619 E EEE 109,033 E Cambridge University Press 91.608 E Sage 89,588 E Society for Neuroscience 88,588 E Publishers Oxford University Press 624,247 £ PLOS 381,084 £ Springer 670,926 £ Taylor & Francis 540,707 £ BioMed Central 439,330 £ Wolters Kluwer/Lippincott Williams & Wilkins 175,191 £ other 1,469,871 £ BMJ 497,671 £ Nature Publishing Group 459,080 £ American Chemical Society 312,283 £ Cell Press 215,524 £ Royal Society of Chemistry 162,207 £ Royal Society 144,107 £ Elsevier 1,881,605 £ Wiley 1,813,621 £ Frontiers 138,332 £ Institutions University of Lacester 201 436 £ University of Liverpool 151 286 £ Loughborough University 131 822 £ Queen Mary University 131 822 £ Bargor University 91 732 £ University of Sussex 87 397 £ Lancaster University of Sussex 87 397 £ University of Solaton 23 797 £ University of Warwick 248,421 £ University of Bath 207,294 £ LSHTM 226,288 £ University of Glasgow 473,773 £ University of Sheffield 434,547 £ University of Bristol 555,861 £ Newcastle University 532,256 £ University of Birmingham 499,474 £ University of Cambridge 931,652 £ UCL 4,104,631 £ Imperial College London 1,013,936 £ Iymouth University 15,916 E Royal Holloway 11,776 E Cranfield University 9,900 E Fund that APC is paid from Wellcome Trust 1,461,447 E Other Charities 211,877 £ Institutional 516,075 £ unknown 3,171,330 £ RCUK 4,912,840 £ BIS 143,691 £

Figure 2: APC payments by 25 UK institutions, 2014.

Rieck, 2015) institutions as well – but we know significantly less about APCs paid by institutions (or even authors) themselves and this is a limitation of any analysis based on currently available data.

An example from the UK can illustrate this point. Jisc Collections has designed a standardised template for UK higher education institutions to use for recording APC data and now collects this data for analysis and makes it openly available in the online data archive figshare (see Lawson [2015a] for more details). Data is available from 26 institutions for 2014, and 15 institutions covering the period 2013–15 (at time of writing figures for 2015 only cover the six months January – June).¹⁴ **Figure 3** shows the average APC price paid by UK universities to various different publishers during the first half of 2015. These prices vary but the average figure is around £1,700 which is similar to 'average APC' estimates from other sources (Björk & Solomon, 2014; Pinfield, Salter & Bath, 2015). This is the best available data we have on actual APCs that are paid, as opposed to list prices, which are what Björk and Solomon based their estimate on. Therefore it would seem reasonable to use this figure as a benchmark. However, that would be misleading for the following reasons.

As noted above, the majority of gold open access journals do not charge APCs and while it is not yet possible to know precisely the percentage of open access articles for which an APC was required, estimates indicate that non-APC funded open access makes up a significant section of the market (Research Information Network, 2015: 31–32). It would also be disingenuous to think of the APC market as a single market converging on one price point. An analysis of APC price information collected by DOAJ shows the wide variation in list prices of APCs (Björk & Solomon, 2014: 11). There is some competition among new entrants such as PeerJ, SAGE Open, and Ubiquity Press, which all have drastically lower costs than the stated average. We may also be seeing the emergence of a competitive market for APCs at the top end among the 'highest impact' journals (as measured by the much abused Impact Factor metric). Recent data covering APCs paid during the first half of 2015 in the UK shows that two publishers with strong 'prestige' brands, Nature Publishing Group

¹⁴ Full year data for 2015 will be made available in Spring 2016.

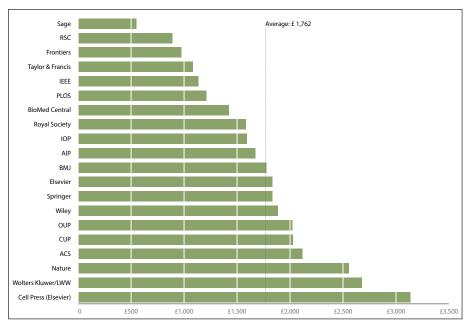


Figure 3: Average APC price paid to publishers by UK institutions, 2015 (Lawson, 2015f).

and Cell Press, are showing above-average growth despite their above-average APC prices (analysis based on comparing data from Lawson [2015d] and Lawson [2015e]). In the UK, the majority of known APCs are paid to hybrid journals and by extension we can see that established commercial publishers are dominating the APC market in a similar way to the subscription market (see **Figure 2**; also Pinfield, Salter & Bath, 2015). Nature Publishing Group may be an exception to the 'hybrid-driven' rule as its growth is substantially driven by *Nature Communications* becoming fully open access in October 2014 (Nature Publishing Group, n.d.).

A great deal about the APC market is still unknown.¹⁵ RCUK and Wellcome Trust funding is predominantly for STEM research so we have less data regarding

¹⁵ As an example of weaknesses in the existing data a comment made by one of the reviewers is revealing. This reviewer clearly had access to internal company data for one of our studied organisation showing discrepancies with the publicly available APC data, leading to a comment on 'the weakness of data on [this organisation's] receipts which are substantially undercounted. It's not clear how best to bring this up [in the article] given a lack of access to the data'. While we agree that improved data would lead to a more accurate analysis, we wish to avoid using any private data. The purpose of this

APC expenditure in humanities and social sciences disciplines. In the UK, the majority of research in the humanities - and perhaps also in the sciences and social sciences (Kernohan, 2015) - is unfunded, or at least not directly funded, since HEFCE QR funding will be indirectly responsible for paying some researchers' salaries and expenses. A further gap in current knowledge is the number of APCs that are paid by UK academic researchers from funds which are not managed centrally. Research undertaken by Pinfield and Middleton (2016) regarding APC payments at the University of Nottingham indicates that a significant percentage of APCs go unrecorded because they are paid for out of individual department or project funds. Figure 4 shows the combined expenditure on subscriptions and APCs by a number of institutions in 2014 and clearly shows the gaps in current knowledge. For many institutions we just do not know how much they spent on APCs. For example, the University of Oxford is displaying zero APC expenditure because the data is not available, but we know they spent £800,000 on APCs in the first six months of 2015 alone (Lawson & Evans, 2015). And even the APC expenditure which is reported is only that which is centrally paid for by the institution so is incomplete. The amounts spent on subscriptions are also incomplete because they only cover the 10 largest publishers.

Despite the limitations of the data, the fact that financial transparency at the micropayment level (i.e. APCs) is becoming an expected norm is a striking contrast from the historical situation in the subscriptions market, in which the limited level of transparency we currently have has only been achieved through using FOI law. Bringing the same scrutiny to bear on subscription costs by transferring the transparency principle to that area could hopefully lead to richer public discussion of the value of those subscriptions and ways of transitioning away from the model.

work is to argue that only when we are approaching full transparency can the financial aspects of the scholarly communication system be fully understood, and improved data from one company will not change that. Also, we have no way of knowing whether errors in the APC data about this organisation are any greater or lesser than errors in the data of any other publisher – so clarifying the record only for a single entity could actually skew the overall data.

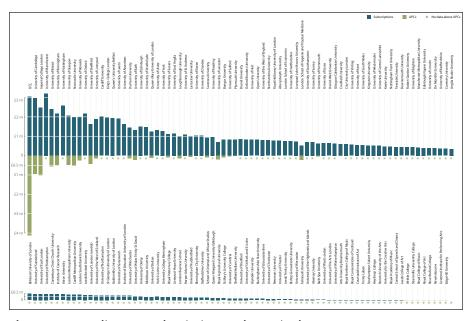


Figure 4: Expenditure on subscriptions and APCs in the UK, 2014.

Returning for a moment to the broader theme of this article – tracing financial flows and placing them within a larger systemic context – we can see a mixed picture with regards to our current ability to understand how all the pieces fit together. While the available data reveals a lot of detail – regarding which institutions are receiving money for APCs thanks to RCUK block grant allocations, and which publishers they are paying thanks to openly published APC expenditure data – a great deal remains unknown so a systemic picture of the financial flows around APCs is currently somewhat fuzzy. The incompleteness we see here reinforces our proposal that a more robust open data infrastructure is needed to enable a fully informed discussion around possible ways of organising the funding of research publication.

Conclusions

In this article we have argued for the importance of a joined-up, systemic, publicly accessible picture of financial flows around academic publishing to inform evidencebased deliberation, policy and action to shape scholarly communication systems. We have proposed a provisional visual model for assessing the availability of information about these financial flows, taking journal publication in the UK as a case study. Our analysis of three broad types of flows in this model – institutional income, subscription payments, and APCs – highlights that there are still significant obstacles to obtaining the information that is needed to piece together a bigger picture. There is systemic opacity both within institutions as well as regarding the 'black box' of finances around scholarly communication in the UK as a whole. Just as we do not yet possess an accurate overview of how much the UK's total APC expenditure is, institutions often lack aggregate figures of their total APC payments towards a given publisher across different departments.

Why does this matter? Or – to frame the question a different way – who might stand to benefit from this opacity, and who might lose out? This question cannot be reflexively posed without at least minimally considering broader shifts towards transparency, reporting, quantification and 'audit rituals' within public institutions – as well as shifts in management and governance within higher education (cf. Power, 1999; McGettigan, 2013; Davies, 2014). A higher degree of transparency around financial flows in scholarly communication might have consequences for institutions of higher learning whose members often complain of the crippling explosion of administrative rituals in addition to excessive teaching loads and diminishing research time. The Conservative government in the UK has very consciously adopted financial transparency as a key part of their strategy to pursue austerity in public finances – to increase pressure on public institutions to cut costs and increase efficiency gains (see Worthy, 2013; Gray, 2014). Any calls for greater transparency must be balanced against risks and unexpected consequences for researchers, institutions and other actors in the scholarly communication system.

Yet at the same time, the lack of a bigger picture about the effects of systemic changes in the financing of academic publishing also may inhibit researchers' and institutions' ability to effectively advocate and take action in pursuit of their collective interests – and the interests of other actors who might stand to benefit from increased access to research. This might include collective negotiation over subscription prices and publication charges through national bodies such as Jisc. It might

include other forms of collective intervention to address unfair practices by large publishers – such as the recent case of a country-wide boycott of Elsevier in the Netherlands (see Kingsley & Harnad, 2015; Wijkhuijs, 2015). A sharper empirical picture of the collective resources that institutions have at their disposal might also inspire greater experimentation with other financial models (such as the 'consortial' models of Knowledge Unlatched or the Open Library of Humanities) or the pursuit of more structurally ambitious changes to public policy. We propose that further research in this area is needed.

While this article focuses on the UK, we would be very interested to see, or collaborate with, further work to obtain a systemic picture of financial flows around scholarly communication in other countries. We provide a provisional model abstracted from our analysis of UK journal publication finances (**Figure 1b**) that may serve as a starting point for comparison. We recognise, of course, that there is a high degree of variance between countries in how scholarly communication is funded, in the composition of the higher education sector and in the organisation of the public sector and public sector funding more generally. This situation is further complicated by several decades of 'public sector reform' initiatives in the service of efficiency gains and marketisation. As transparency researcher David Heald comments, 'the positive [welfare] state that has been displaced was much easier to comprehend, map and record than the successor regulatory state' (Heald, 2012: 41). However, despite these obstacles we believe that greater transnational comparability could be advantageous for institutions, researchers, policy-makers and collective negotiation bodies interested in advocating for a fairer system.

Perhaps the model we have outlined here, and the gaps in knowledge we have highlighted, can be used as a starting point for designing specific elements of an international public data infrastructure for tracking scholarly communication finances. In the UK, Jisc are currently creating a service called Monitor that aims to capture and publish APC payment data as an integral part of librarians' workflow (Jisc, n.d.). Could a similar service be created for subscription payments? If so, could the two services be open and work together; and could they be duplicated in other nations? We believe that with sustainable funding and international co-operation, it is possible to build the infrastructure necessary to move towards global financial transparency in scholarly communication.

The current lack of publicly available information concerning financial flows around scholarly communication systems is an obstacle to evidence-based policymaking – leaving researchers, decision-makers and institutions in the dark about the implications of current models and the resources available for experimenting with new ones. Through our work in this article we hope to have made a modest contribution towards a public data infrastructure to render these financial flows visible and accessible so that researchers, institutions and others are able to understand and shape changes to the sociotechnical systems that underpin scholarly communication.

Competing Interests

SL has a financial relationship with Jisc, an organisation that is mentioned in the article and undertakes work in the same area – Jisc employed SL until September 2015 and are currently part-funding their PhD. JG is Director of Policy and Research at Open Knowledge, a civil society organisation which works on open access, open data and financial transparency, amongst other things. MM declares that they have no competing interests.

Acknowledgments

We would like to thank Open Knowledge, the Digital Methods Initiative (University of Amsterdam), the Centre for Technology and Publishing (Birkbeck, University of London) and DensityDesign Lab (Politecnico di Milano) for hosting the research workshop which led to this paper. The workshop participants were Richard Rogers, Liliana Bounegru, Natalia Sanchez, Jonathan Gray, Erik Borra, Martin Eve, Stuart Lawson, Michele Mauri, and Matteo Azzi. Parts of this research were supported through a grant from the Open Society Foundations (OSF) as well as through the EU FP7 co-financed PASTEUR4OA (Open Access Policy Alignment Strategies for European Union Research) project. Thank you to the two reviewers – Cameron Neylon and one anonymous reviewer – and additional comments from Andrew Gray.

References

- Apel, J, Becker, H-G, Bertelmann, R, Beucke, D, Blume, P, Blumtritt, U, Busjahn, D, Deinzer, G, Dorner, A, Engelhardt, C, Hell, D, Herb, U, Feldsien-Sudhaus, I, Franke, F, Frick, C, Geißelmann, A, Geschuhn, K K, Kuehle, G, Jaeger, D, Kroiss, S, Lucht-Roussel, K, Lützenkirchen, F, Oberländer, A, Peil, V, Pieper, D, Pohlmann, T, Schlachter, M, Ruckelshausen, F, Schlegel, B, Sikora, A, Tullney, M, Vieler, A, Witt, S and Jahn, N 2015 Datasets on Fee-based Open Access Publishing Across German Institutions. Bielefeld University. DOI: http://dx.doi.org/10.4119/UNIBI/UB.2014.18
- Archambault, E, Amyot, D, Deschamps, P, Nicol, A, Rebout, L and Roberge, G 2013 Proportion of Open Access Peer-Reviewed Papers at the European and World Levels—2004—2011. Brussels: Science-metrix; European Commission. Available at: http://www.science-metrix.com/pdf/SM_EC_OA_Availability_2004—2011. pdf [Last accessed 28 October 2015].
- Arnold, D N and Cohn, H 2012 Mathematicians Take a Stand. Notices of the American Mathematical Society, 59(6): 828–833. DOI: http://dx.doi.org/10.1090/noti857
- Bauer, B, Blechl, G, Bock, C, Danowski, P, Ferus, A, Graschopf, A, König, T, Mayer, K, Nentwich, M, Reckling, F, Rieck, K, Seitz, P, Stöger, H and Welzig, E 2015 Recommendations for the Transition to Open Access in Austria. *Zenodo*. DOI: http://dx.doi.org/10.5281/zenodo.34079
- Björk, B-C and Solomon, D J 2014 *Developing an Effective Market for Open Access Article Processing Charges*. London: Wellcome Trust. Available at: https://www. fwf.ac.at/fileadmin/files/Dokumente/Downloads/Dev_Effective_Market_OA_ Article_Processing_Charges.pdf [Last accessed 28 October 2015].
- Borgman, C 2007 Scholarship in the Digital Age. Cambridge, MA: MIT Press.
- **Cockerill, M** 2006 The Economics of Open Access Publishing. *Information Services and Use,* 26(2): 151–157. Available at: http://content.iospress.com/articles/ information-services-and-use/isu499 [Last accessed 28 October 2015].
- Davies, W 2014 The Limits of Neoliberalism: Authority, Sovereignty and the Logic of Competition. London: Sage. DOI: http://dx.doi.org/10.4135/978147 3906075

- Department for Business, Innovation and Skills 2015 *Fulfilling Our Potential: Teaching Excellence, Social Mobility and Student Choice*. Available at: https://www. gov.uk/government/uploads/system/uploads/attachment_data/file/474266/ BIS-15–623-fulfilling-our-potential-teaching-excellence-social-mobility-andstudent-choice-accessible.pdf [Last accessed 6 November 2015].
- **Department for Education** 1992 *Further and Higher Education Act.* Available at: http://www.legislation.gov.uk/ukpga/1992/13/contents [Last accessed 28 October 2015].
- **Directory of Open Access Journals** 2015 *Historical APC Data From Before the April Upgrade*. Available at: https://doajournals.wordpress.com/2015/05/11/historical-apc-data-from-before-the-april-upgrade/ [Last accessed 7 November 2015].
- **Directory of Open Access Journals** 2016 *About DOAJ*. Available at: https://doaj. org/about [Last accessed 31 January 2016].
- **Eve, M P** 2014 *Open Access and the Humanities: Contexts, Controversies and the Future.* Cambridge: Cambridge University Press. DOI: http://dx.doi.org/10.1017/CB09781316161012
- Finch Group 2012 Accessibility, Sustainability, Excellence: How to Expand Access to Research Publications. Report of the Working Group on Expanding Access to Published Research Findings. Available at: http://www.researchinfonet.org/ wp-content/uploads/2012/06/Finch-Group-report-FINAL-VERSION.pdf [Last accessed 2 November 2015].
- **Gardner, C C** and **Gardner, G J** 2015 Bypassing Interlibrary Loan Via Twitter: An Exploration of #icanhazpdf Requests. In: *Proceedings of ACRL 2015*, Portland, Oregon. Available at: http://eprints.rclis.org/24847/ [Last accessed 9 November 2015].
- Gillies, S 2014 Negotiating Author Fees for Hybrid OA Journals: Library Consortial Leadership. *Collection Management*, 39(4): 231–252. DOI: http://dx.doi.org/ 10.1080/01462679.2014.935903
- **Gowers, T** 2012 Elsevier my part in its downfall. Available at: https://gowers. wordpress.com/2012/01/21/elsevier-my-part-in-its-downfall/ [Last accessed 9 November 2015].

- **Gowers, T** 2014 Elsevier journals some facts. Available at: https://gowers.wordpress.com/2014/04/24/elsevier-journals-some-facts/ [Last accessed 31 January 2016].
- **Gray, A** 2015 Considering Non-Open Access Publication Charges in the "Total Cost of Publication". *Publications*, 3(4): 248–262. DOI: http://dx.doi.org/10.3390/publications3040248
- Gray, J 2014 Towards a Genealogy of Open Data. DOI: http://dx.doi.org/10.2139/ ssrn.2605828
- Gray, J and Davies, T 2015 Fighting Phantom Firms in the UK: From Opening Up Datasets to Reshaping Data Infrastructures? DOI: http://dx.doi.org/10.2139/ ssrn.2610937
- **Gutknecht, C** 2014 *Intransparenz bei den Bibliotheksausgaben von Schweizer Hochschulen.* wisspub.net. Available at: http://wisspub.net/2014/10/13/intransparenzbei-den-bibliotheksausgaben-von-schweizer-hochschulen/ [Last accessed 7 November 2015].
- Heald, D 2012 Why is Transparency About Public Expenditure So Elusive? International Review of Administrative Sciences, 78(1): 30–49. DOI: http://dx.doi. org/10.1177/0020852311429931
- **HEFCE** 2012 *Recurrent Grants and Student Number Controls for 2012–13.* Available at: http://www.hefce.ac.uk/media/hefce/content/pubs/2012/201208/ 12_08_1123.pdf [Last accessed 2 November 2015].
- **HEFCE** 2014 *Memorandum of Assurance and Accountability Between HEFCE and Institutions.* Available at: http://www.hefce.ac.uk/media/hefce/content/ pubs/2014/201412/HEFCE2014_12.pdf [Last accessed 28 October 2015].
- HEFCE 2015 *Recurrent Grants for 2015–16*. Available at: http://www.hefce.ac.uk/ media/HEFCE,2014/Content/Pubs/2015/201505/HEFCE2015_05.pdf [Last accessed 28 October 2015].
- **HESA** 2015 *Income of UK HE Providers.* Available at: https://hesa.ac.uk/index. php?option=com_content&view=article&id=1900&Itemid=634 [Last accessed 28 October 2015].

- **HM Treasury** 2015 *Spending Review and Autumn Statement 2015*. Available at: https://www.gov.uk/government/uploads/system/uploads/attachment_data/ file/479745/HM_Blue_Book_Complete.pdf [Last accessed 25 November 2015].
- Jisc 2014 Jisc Evidence to the Independent Review of the Implementation of RCUK Policy on Open Access. Available at: http://scholarlycommunications.jiscinvolve. org/wp/files/2014/09/Jisc-evidence-to-RC-OA-policy-review-20140910.docx [Last accessed 10 November 2015].
- **Jisc** n.d. *Monitoring Open Access Activity (Jisc Monitor)*. Available at: https://www.jisc. ac.uk/rd/projects/monitoring-open-access-activity [Last accessed 2 March 2016].
- **Jisc Collections** 2015 *APC Data Collection*. Available at: https://www.jisc-collections. ac.uk/Jisc-Monitor/APC-data-collection/ [Last accessed 4 November 2015].
- **Kernohan, D** 2015 So, how big a deal is unfunded research in UK HE? *Followers of the Apocalypse*. Available at: http://followersoftheapocalyp.se/so-how-big-a-deal-is-unfunded-research-in-uk-he/ [Last accessed 31 January 2016].
- Kiley, R and Terry, R 2006 Open Access to the Research Literature: A funders Perspective. In: Jacobs, N (Ed.) Open Access: Key Strategic, Technical and Economic Aspects. Oxford: Chandos Publishing, pp.111–120. Available at: http://eprints. rclis.org/7531/ [Last accessed 31 January 2016].
- Kingsley, D and Harnad, S 2015 Dutch universities plan Elsevier boycott will this be a game changer or will publisher profits remain unaffected? *LSE Impact blog.* Available at: http://blogs.lse.ac.uk/impactofsocialsciences/2015/07/08/dutchuniversities-boycott-elsevier/ [Last accessed 28 October 2015].
- Larivière, V, Haustein, S and Mongeon, P 2015 The Oligopoly of Academic Publishers in the Digital Era. *PLOS ONE* 10(6): e0127502. DOI: http://dx.doi. org/10.1371/journal.pone.0127502
- Lawson, S 2015 'Total Cost of Ownership' of Scholarly Communication: Managing Subscription and APC Payments Together. *Learned Publishing*, 28(1). DOI: http:// dx.doi.org/10.1087/20150103
- Lawson, S 2015a Article Processing Charges Paid by 25 UK Universities in 2014. *Journal of Open Humanities Data*, 1. DOI: http://dx.doi.org/10.5334/johd.2

- Lawson, S 2015b APC Data for 25 UK Higher Education Institutions 2014. *figshare*. DOI: http://dx.doi.org/10.6084/m9.figshare.1305596
- Lawson, S 2015c APC Data for 27 UK Higher Education Institutions 2015. *figshare*. DOI: http://dx.doi.org/10.6084/m9.figshare.1507481
- Lawson, S 2015d Aggregated APC data 2014. *figshare*. DOI: http://dx.doi. org/10.6084/m9.figshare.1311672
- Lawson, S 2015e 2015 (Jan–June) UK APC Data Combined. *figshare*. DOI: http://dx.doi.org/10.6084/m9.figshare.1509860
- Lawson, S 2015f Average APC Price 2015. *figshare*. DOI: http://dx.doi.org/10.6084/ m9.figshare.1509861.v1
- Lawson, S and Evans, A 2015 University of Oxford APCs 2015 (Jan-June). *figshare*. DOI: http://dx.doi.org/10.6084/m9.figshare.1506829
- Lawson, S and Meghreblian, B 2014 Journal Subscription Expenditure of UK Higher Education Institutions. *F1000Research*, 3: 274. DOI: http://dx.doi.org/10.12688/ f1000research.5706.2
- Lawson, S, Meghreblian, B and Brook, M 2015 Journal Subscription Costs FOIs to UK Universities. *figshare*. DOI: http://dx.doi.org/10.6084/ m9.figshare.1186832
- London Economics 2015 Mind the Gap: Comparing Public Funding in Higher and Further Education. Resource Benchmarking Across Education Sectors in the United Kingdom. Available at: https://www.ucu.org.uk/media/736/London-Economics---final-report-Mind-the-gap-Comparing-public-funding-in-higher-and-furthereducation-19-Nov-15/pdf/londoneconomics_mindthegap-publicfundinginheandfe_ fullreport_nov151.pdf [Last accessed 31 January 2016].
- Marshall, J P, Goodman, J, Zowghi, D and da Rimini, F 2015 Disorder and the Disinformation Society: The Social Dynamics of Information, Networks and Software. London: Routledge.
- **McGettigan, A** 2013 *The Great University Gamble: Money, Markets, and the Future of Higher Education.* London: Pluto Press.
- McGettigan, A 2015 The Accounting and Budgeting of Student Loans. HEPI report 75. Available at: http://www.hepi.ac.uk/wp-content/uploads/2015/05/ Accounting-and-Budgeting-FINAL.pdf [Last accessed 7 November 2015].

- McGuigan, G S 2004 Publishing Perils in Academe. *Journal of Business & Finance Librarianship*, 10(1): 13–26. DOI: http://dx.doi.org/10.1300/J109v10n01_03
- Morgan, J 2016 Student loan write-off estimate lowered to 20–25%. *Times Higher Education*, 10 February 2016. Available at: https://www.timeshighereducation.com/news/student-loan-write-estimate-lowered-20–25 [Last accessed 12 February 2016].
- Morris, S, Barnas, E, LaFrenier, D and Reich, M 2013 *The Handbook of Journal Publishing.* Cambridge: Cambridge University Press. DOI: http://dx.doi. org/10.1017/CBO9781139107860
- **Nature Publishing Group** n.d. *Open Access*. Available at: http://www.nature.com/ ncomms/open_access/index.html [Last accessed 18 January 2016].
- **Neylon, T** 2012 The Cost of Knowledge. Available at: http://thecostofknowledge. com/ [Last accessed 9 November 2015].
- Panitch, J M and Michalak, S 2005 The Serials Crisis. Chapel Hill, NC: University of North Carolina.
- Pinfield, S and Middleton, C 2016 Researchers' Adoption of an Institutional Central Fund for Open-Access Article-Processing Charges: A Case Study Using Innovation Diffusion Theory. SAGE Open. DOI: http://dx.doi.org/10.1177/2158244015625447
- Pinfield, S, Salter, J and Bath, P A 2015 The "Total Cost of Publication" in a Hybrid Open-Access Environment: Institutional Approaches to Funding Journal Article-Processing Charges in Combination with Subscriptions. *Journal of the Association for Information Science and Technology*, early view. DOI: http://dx.doi.org/10.1002/asi.23446
- **Power, M** 1999 *The Audit Society: Rituals of Verification.* Oxford: Oxford University Press. DOI: http://dx.doi.org/10.1093/acprof:oso/9780198296034.001.0001
- **RCUK** 2013 *RCUK Policy on Open Access and Supporting Guidance*. Available at: http://www.rcuk.ac.uk/RCUK-prod/assets/documents/documents/RCUKOpenAccessPolicy.pdf [Last accessed 2 November 2015].
- RCUK 2013a RCUK Announces Block Grants for Universities to Aid Drives to Open Access to Research Outputs. Available at: http://www.rcuk.ac.uk/media/news/121108/ [Last accessed 2 November 2015].
- **RCUK** 2014 *RCUK APC Fund Distribution.* Available at: http://www.rcuk.ac.uk/ RCUK-prod/assets/documents/documents/RCUK_APCfundDistribution.pdf [Last accessed 3 November 2015].

- **RCUK** 2015 *Government Funding.* Available at: http://www.rcuk.ac.uk/about/ aboutrcs/governmentfunding/ [Last accessed 2 November 2015].
- Reckling, F and Rieck, K 2015 Austrian Science Fund (FWF) Publication Cost Data 2014. Figshare. DOI: http://dx.doi.org/10.6084/m9.figshare.1378610
- **Research Information Network** 2010 *Challenges for Academic Libraries in Difficult Economic Times.* London: Research Information Network. Available at: http:// www.rin.ac.uk/system/files/attachments/Challenges-for-libraries-FINAL-March10.pdf [Last accessed 8 November 2015].
- **Research Information Network** 2015 *Monitoring the Transition to Open Access: A Report for the Universities UK Open Access Co-ordination Group.* Available at: http://www.researchinfonet.org/wp-content/uploads/2015/09/Full-report-FINAL-AS-PUBLISHED.pdf [Last accessed 31 January 2016].
- Shieber, S M 2009 Equity for Open-Access Journal Publishing. *PLOS Biology*, 7(8): e1000165. DOI: http://dx.doi.org/10.1371/journal.pbio.1000165
- Sikora, A and Geschuhn, K 2015 Management of Article Processing Charges Challenges for Libraries. *Insights*, 29(2). DOI: http://dx.doi.org/10.1629/ uksg.229
- Suber, P 2012 Open Access. Cambridge, MA: MIT Press. Available at: https:// mitpress.mit.edu/sites/default/files/9780262517638_Open_Access_PDF_ Version.pdf [Last accessed 28 October 2015].
- **The Economist** 2012 The Price of Information. *The Economist*, 4 February 2012. Available at: http://www.economist.com/node/21545974 [Last accessed 9 November 2015].
- Universities Superannuation Scheme 2015 USS Top 100 Investments. Available at: http://www.uss.co.uk/UssInvestments/InvestmentsTypes/Equities/Pages/ USStop100investments.aspx [Last accessed 18 January 2016].
- Ware, M and Mabe, M 2015 The STM Report: An Overview of Scientific and Scholarly Journal Publishing. 4th ed. The Hague: International Association of Scientific, Technical and Medical Publishers. Available at: http:// www.stm-assoc.org/2015_02_20_STM_Report_2015.pdf [Last accessed 28 October 2015].

- Wellcome Trust 2015 *Annual Review 2014*. London: Wellcome Trust. Available at: http://www.wellcome.ac.uk/stellent/groups/corporatesite/@sf_cross_ cutting_activities/documents/web_document/wtp058192.pdf [Last accessed 13 November 2015].
- Wellcome Trust 2015a The Reckoning: An Analysis of Wellcome Trust Open Access Spend 2013–14. Available at: http://blog.wellcome.ac.uk/2015/03/03/thereckoning-an-analysis-of-wellcome-trust-open-access-spend-2013–14/ [Last accessed 28 October 2015].
- Wexler, E 2015 What Open-Access Publishing Actually Costs. *Chronicle of Higher Education*, 9 November 2015. Available at: http://chronicle.com/article/What-Open-Access-Publishing/234108 [Last accessed 9 November 2015].
- **Wijkhuijs, J** 2015 Dutch Universities Start their Elsevier Boycott Plan. *Univers*. Available at: https://universonline.nl/2015/07/02/dutch-universities-start-their-elsevier-boycott-plan [Last accessed 9 November 2015].
- Wilson, M C 2014 Market Failure in the Research World. *Public Address*. Available at: http://publicaddress.net/9549 [Last accessed 7 November 2015].
- Worthy, B 2013 David Cameron's Transparency Revolution? The Impact of Open Data in the UK. DOI: http://dx.doi.org/10.2139/ssrn.2361428
- Young, P 2009 *The Serials Crisis and Open Access: A White Paper for the Virginia Tech Commission on Research.* Virginia Tech. Available at: https://vtechworks.lib. vt.edu/handle/10919/11317 [Last accessed 9 November 2015].

How to cite this article: Lawson, S, Gray, J and Mauri, M 2016 Opening the Black Box of Scholarly Communication Funding: A Public Data Infrastructure for Financial Flows in Academic Publishing. *Open Library of Humanities*, 2(1): e10, pp. 1–35, DOI: http://dx.doi. org/10.16995/olh.72

Published: 11 April 2016

Copyright: © 2016 The Author(s). This is an open-access article distributed under the terms of the Creative Commons Public Domain Dedication 1.0 Universal License (CCO 1.0), which permits unrestricted use, distribution, and reproduction in any medium. See https:// creativecommons.org/publicdomain/zero/1.0/.

ወዝ

Open Library of Humanities is a peer-reviewed open access journal published by Open Library of Humanities.

OPEN ACCESS ∂